

# BRING THE WORLD TO YOU WITH FEDEX & TNT

# We don't just ship goods to exciting new markets

across the globe. We import them too. Not importing yet? Here's why you should.

**€1,856** billion Current value of the E.U. import market<sup>1</sup>



€322 The trading volume between E.U.

SMEs and non-E.U. nations<sup>3</sup>

increase in imports

from Asia (to €853 billion) in the past year<sup>2</sup>



yearly growth in the

Norway, South Korea and Mexico import markets<sup>4</sup>



more SMEs import

**15%** 

than export in the top 5 E.U. markets<sup>3</sup>



of non-importing SMEs are trying or considering

10%

importing<sup>3</sup>



€375 billion in imports





### Regions in focus: importing from Asia Pacific and the U.S. • No. 1 fastest growing region on the globe until 2030<sup>6</sup>

E.U., 2016-20178

past year<sup>9</sup>

CONTINUING OGROW RAPIDLY

ASIA IS

• 10% increase in imports from Asia Pacific to the E.U. in the

• 46% of imports to the E.U. come from Asia Pacific<sup>7</sup>

- **€853 billion** value of imports from Asia to the E.U. in 2017<sup>8</sup>
- 6.8% growth predicted in the region this year<sup>10</sup>

• €78 billion year-on-year growth of imports from Asia to the

THE U.S. — MUCH

## MORE THAN A TOP E.U. TRADING PARTNER<sup>11</sup> €935





the U.S. to the E.U.<sup>16</sup>

a year is traded between

the E.U. and U.S.<sup>15</sup>

**Thailand** 

Malaysia

**Singapore** 

EXPERTISE, WE MAKE

AS EXPORTING.


IMPORTING AS SIMPLE



of imports into the E.U.

come from the U.S.<sup>13</sup>

>70%



major commerical centres in: packages sorted overnight in Memphis hub

**Vietnam** 

of global GDP covered


Asia Pacific cities linked including



Middle East countries covered

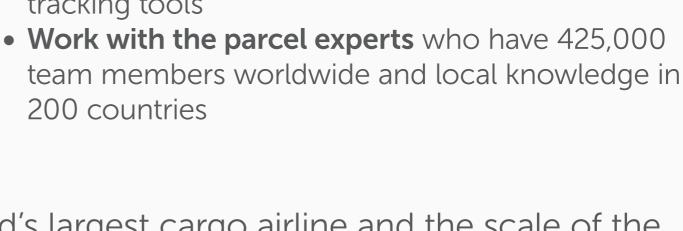
by our extensive

road network



fully managed clearance service and dedicated Source goods from over 220 markets with quicker, smoother import processes

• Take control with our intuitive shipping and



With the connectivity of the world's largest cargo airline and the scale of the fastest, widest European road network, importing is easier than you think.

customs tool

tracking tools

200 countries

to move faster, go further and connect to new markets worldwide.

<sup>3</sup>https://www.british-business-bank.co.uk/wp-content/uploads/2018/03/Internationalisation-of-European-SMEs-2018-FINAL-

Start importing from across the globe today

and discover just how simple we make it for you

Ship now

Find out more

<sup>5</sup>http://trade.ec.europa.eu/doclib/docs/2006/september/tradoc\_122530.pdf

Sources

<sup>1</sup>Eurostat

<sup>2</sup>Eurostat

<sup>4</sup>Eurostat

VERSION.pdf

spending-it/#294b41547fb6

- <sup>6</sup>https://thediplomat.com/2017/12/asia-to-stay-worlds-fastest-growing-region-through-2030/
- <sup>7</sup>Eurostat 8https://www.forbes.com/sites/pamelaambler/2017/10/30/where-young-chinese-billionaires-are-making-their-wealth-and-
- <sup>9</sup>Eurostat <sup>10</sup>http://www.worldbank.org/en/region/eap/publication/east-asia-pacific-economic-update <sup>11</sup>https://ec.europa.eu/eurostat/web/products-eurostat-news/-/DDN-20180419-1?inheritRedirect=true
- <sup>14</sup>https://www.cnbc.com/2018/06/09/reuters-america-factbox-import-tariffs-eu-versus-united-states.html
- <sup>12</sup>http://www.visualcapitalist.com/visualizing-the-worlds-largest-importers-in-2017/ <sup>13</sup>Eurostat
- <sup>15</sup>https://money.cnn.com/2018/07/11/news/economy/us-eu-tariffs-trade/index.html

<sup>16</sup> http://trade.ec.europa.eu/doclib/docs/2006/september/tradoc\_113465.pdf